THE CCULTING BUILDING





WORKFLEXIBLY CONNECTED GARDENS SUSTAINABILITY COURTYARD CYCLE STORAGE TECHNOLOGY UBER BOAT

Take your place at The Columbus Building

Unleash creativity and productivity at The Columbus Building, where work and inspiration combine.


The Columbus Building offers
one of the most attractive and
dynamic working environments
in Central London with stunning

the g


Circu

views over the Thames towards the City.

The waterside vistas of the River Thames coupled with the greenery of Westferry Circus offer a calm and tranquil atmosphere for both work and play.







1 The Columbus Building An impressive arrival

2 Westferry Circus

Meet & relax with colleagues at lunchtime

3 Westferry Circus

A pocket of calm right on your doorstep

4 Cabot Square

Surround yourself with art and greenery

4 Alfresco Dining

Relax after work overlooking the river







Your local environment

Discover Canary Wharf, a thriving hub of sustainability and community. Evolving daily, our environment is thoughtfully designed to encourage creativity and enrich daily life. With an abundance of lifestyle amenities including shops, restaurants, parks, waterside gardens, and boardwalks, everything you need is conveniently within reach.



AIR QUALITY AT CANARY MULARICO DO RETTER WIRANT 10 J/O DE 11 EN THAN IN THE CITY OF LONDON AND 13% BETTER THAN IN THE CITY OF WESTMINSTER











IT'S ALL HERE.

Just a small selection of our extensive retail offering. Discover more

GRAB & GO

RESTAURANTS

ENTERTAINMENT

SHOPS & SERVICES

COCO

KRICKET


FASRGA ME

SPACEN

GRIND

SIXbyNICO







GAUCHO













1 Cabot Square

Meet with colleagues and friends at

2 Fairgame

Enjoy some competitive team bonding

3 Dockside

Take a breather and soak up the tranquility of the water

4 Ping Pong

Enjoy a range of summer activities across the Estate

5 Alfresco Dining

Connect with the outdoors and choose from a variety of alfresco dining options

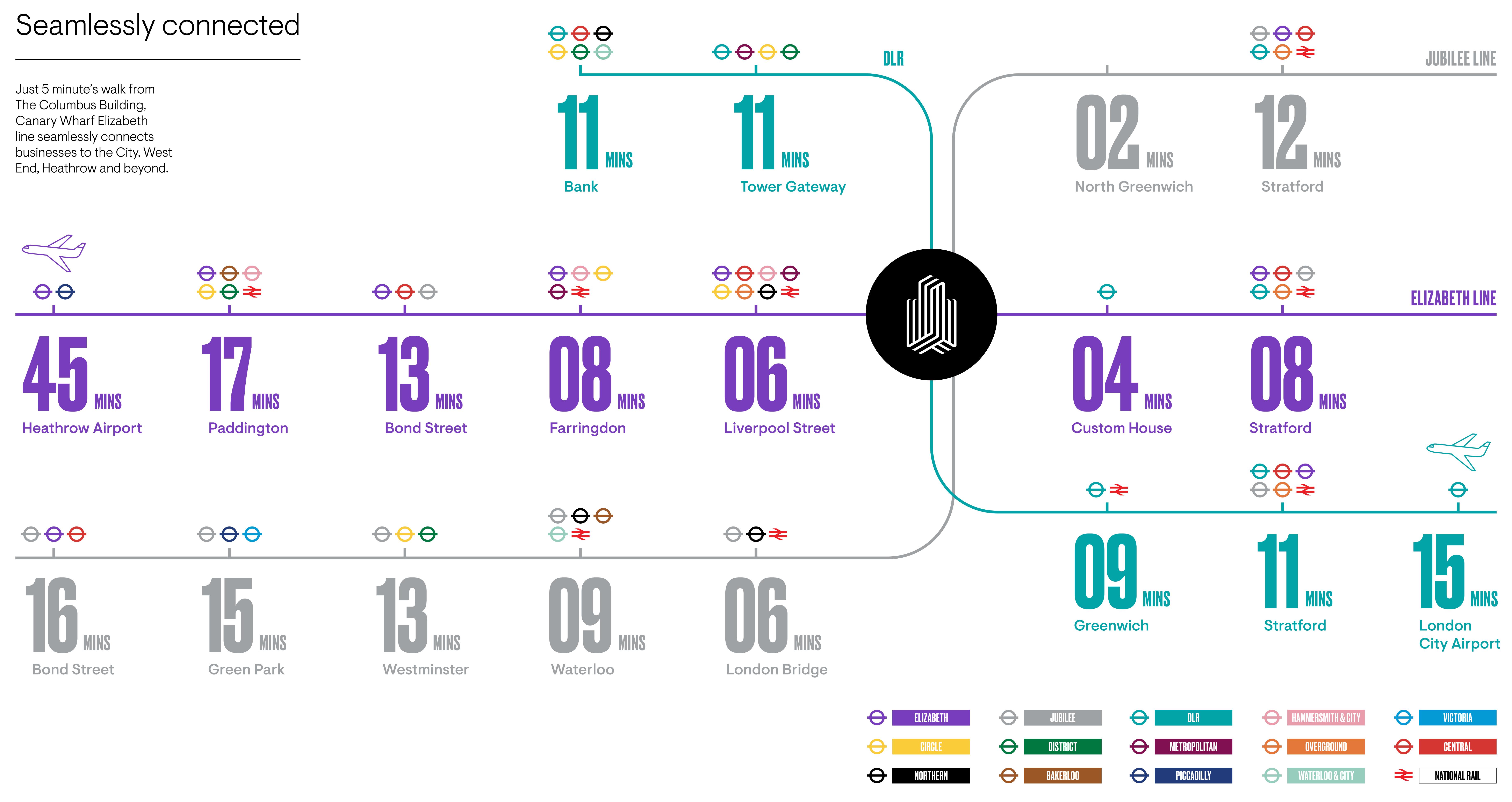
6 Cubitt Steps

A place to meet and mingle in the sunshine






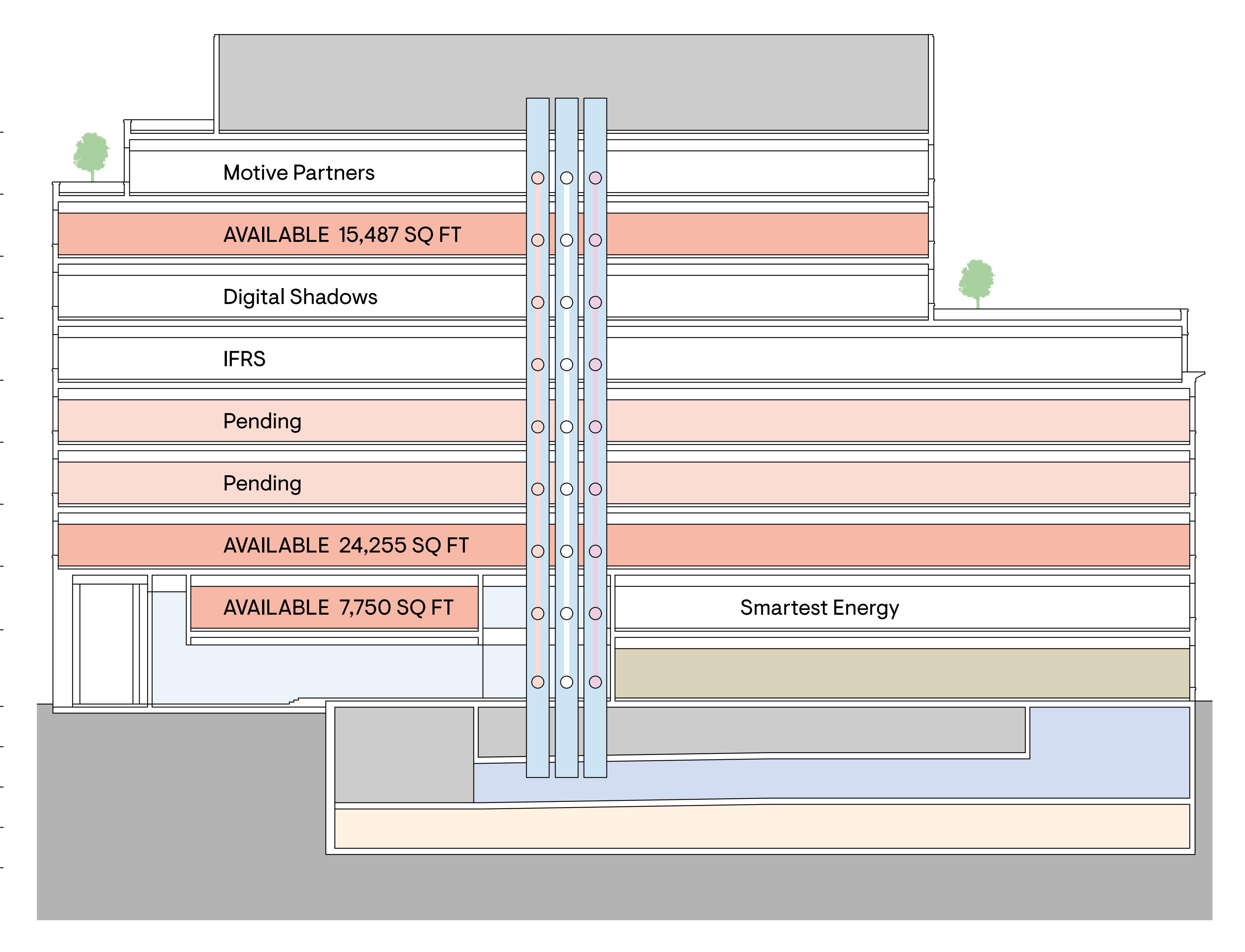




47,492 SQ FT OF ATTRACTIVE RIVERSIDE SPACE AVAILABLE



		SQFT	SQ M	Floor Condition
Level 8	Motive Partners	LET	LET	
Level 7	AVAILABLE	15,487	1,439	Exposed CAT A
Level 6	Digital Shadows	LET	LET	
Level 5	IFRS	LET	LET	
Level 4	Available Q4 2025	23,700	2,202	
Level 3	Available Q4 2025	24,016	2,231	
Level 2	AVAILABLE	24,255	2,253	
Level 1	AVAILABLE Smartest Energy	7,750 LET	720 LET	
		4740	407	
Ground Reception		4,340	403	
Ground Retail		14,120	1,312	
TOTAL AVAILABLE OFFICE (NIA)		47,492	4,412	
TOTAL PENDING		79,721	7,406	
TOTAL BUILDING (NIA)		179,067	16,683	



KEY

Availal

Pendir



A warm welcome

A warm welcome awaits you. Whether you're having a breakfast meeting, greeting a client, or catching up on emails.

1 The Columbus Building

A contemporary finish for a lasting impression

2 Break out spaces


A dedicated tenant lounge

3 Dual entrances

A bright and airy reception flooded with natural light


4 Contemporary design


A signature art installation by Sophie Smallhorn



DUAL ENTRANCES WITH A BRIGHT, AIRY AND WELCOMING RECEPTION.





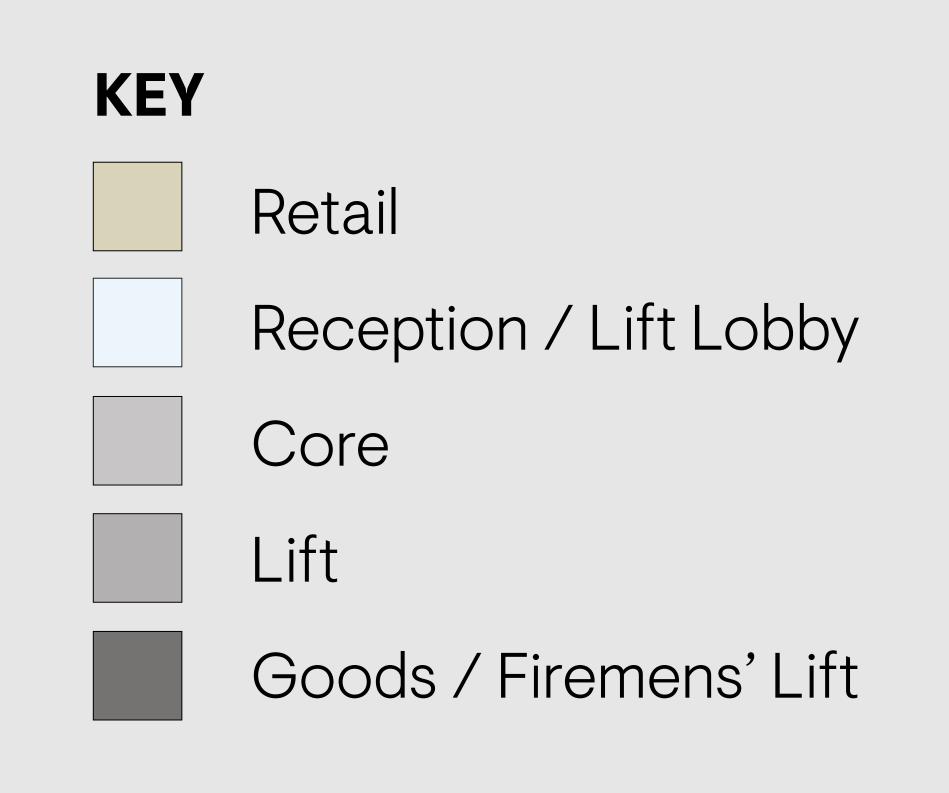




Ground Floor

3,800 SQ FT 353 SQ M

14,120 SQ F1 1,312 SQ M









Part Level 1

SOUTH UNIT 7,750 SQ FT / 720 SQ M

Open Plan Layout

Indicative Workspace Allocation:

92 Open plan workstations

Indicative Planning Ratio:

1:84 sq ft / 1:8 sq m

Ancillary Spaces:

5 x Six-person meeting rooms

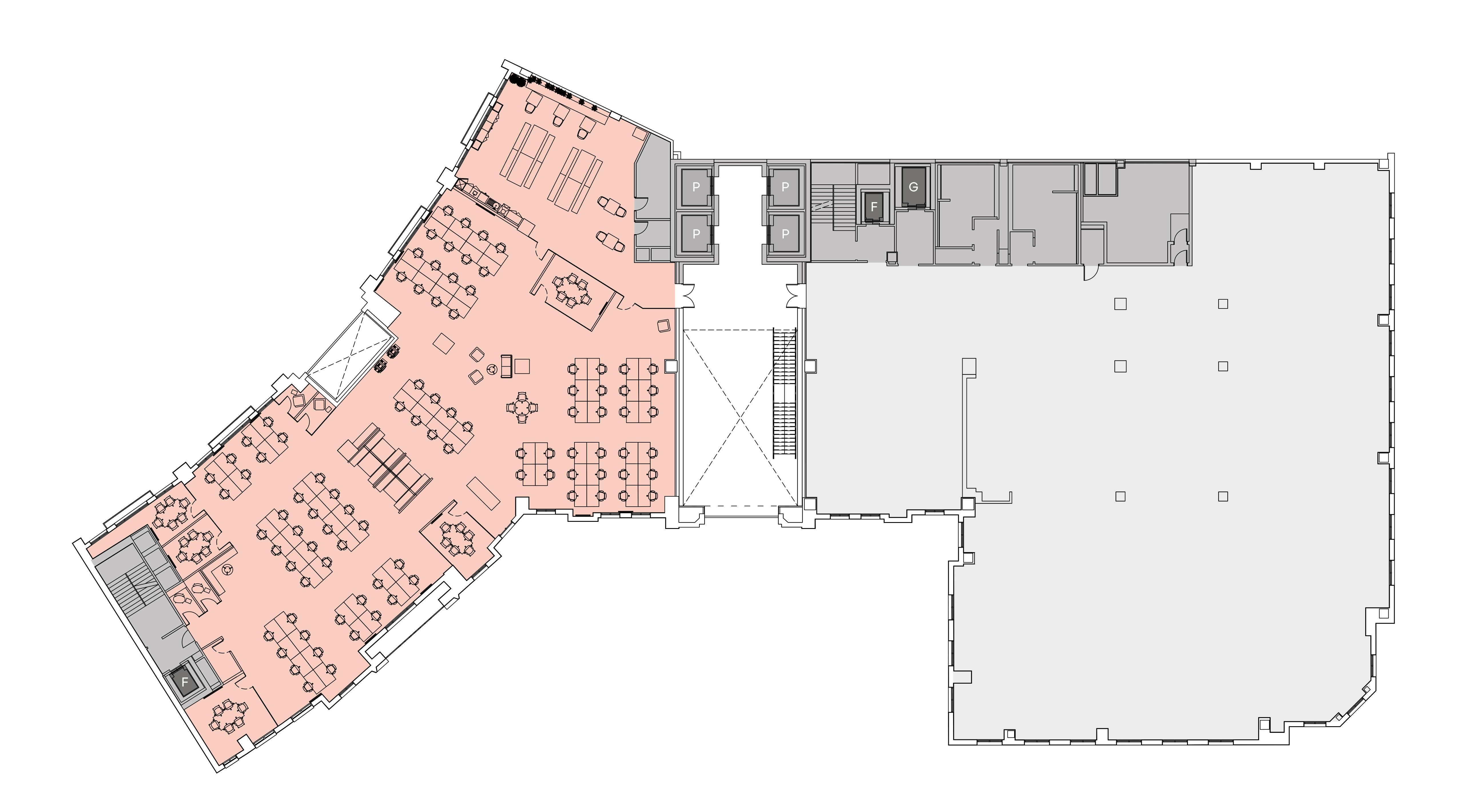
4 x Focus rooms

Kitchen

Breakout space with hot desking option available









24,255 SQ FT / 2,253 SQ M

Open Plan Layout

Indicative Workspace Allocation: 266 Open plan workstations

Indicative Planning Ratio:

1:91 sq ft / 1:8 sq m

Ancillary Spaces:

- 1 x Eighteen-person boardroom
- 1x Eight-person meeting room
- 9 x Six-person meeting rooms
- 10 x Four-person meeting rooms
- 4 x Three-person meeting rooms
- 5 x Two-person meeting rooms
- 8 x Focus rooms

Kitchen

Breakout space with hot desking option available

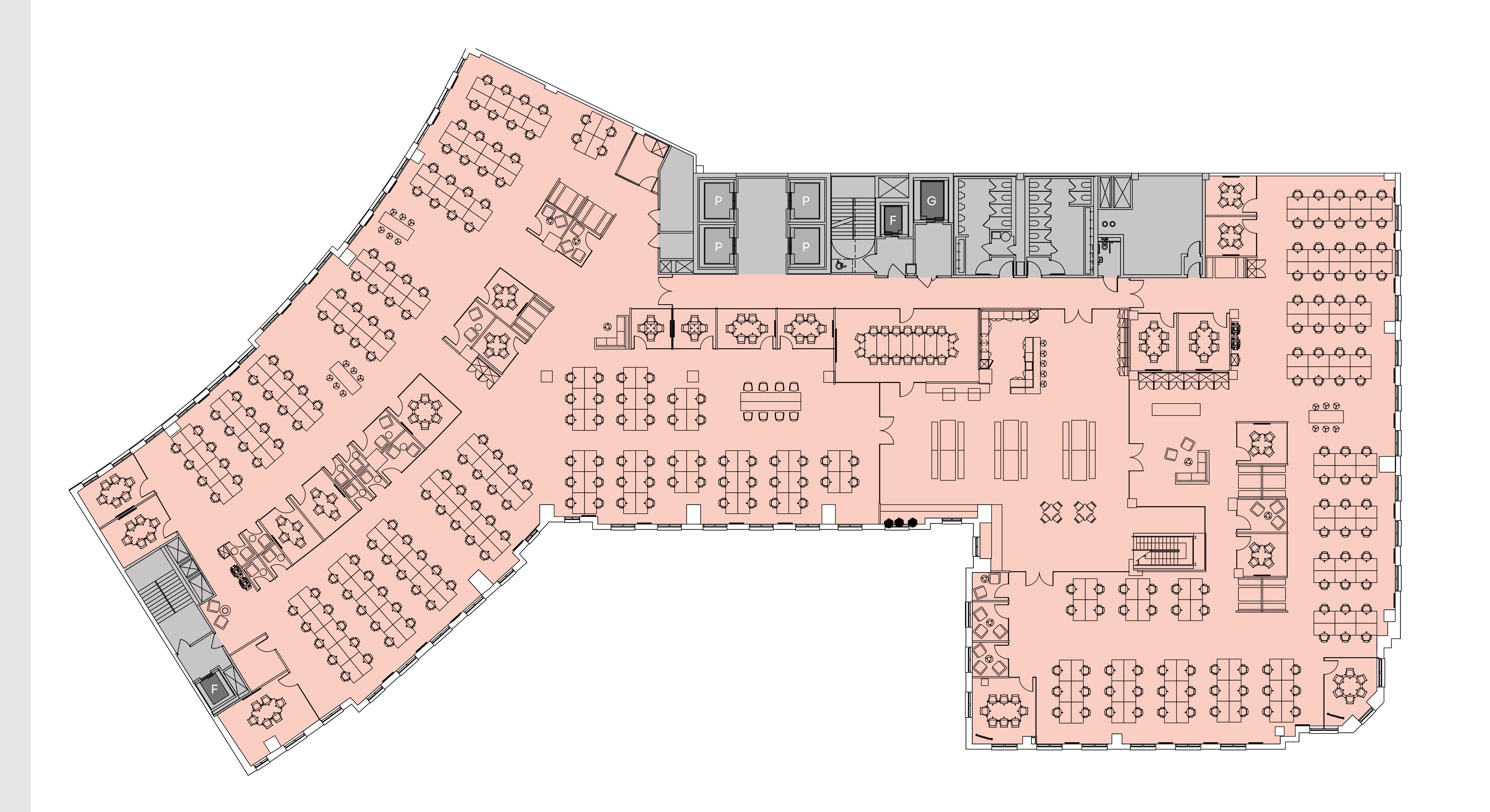
KEY

Available











24,016 SQ FT / 2,231 SQ M

Open Plan Layout

Indicative Workspace Allocation: 300 Open plan workstations

Indicative Planning Ratio: 1:80 sq ft / 1:7.4 sq m

Ancillary Spaces:

- 1x Twelve-person meeting room
- 1x Eight-person meeting room
- 9 x Six-person meeting rooms
- 11 x Four-person meeting rooms
- 3 x Three-person meeting rooms
- 5 x Two-person meeting rooms

Kitchen

Storage

Breakout space with hot desking option available

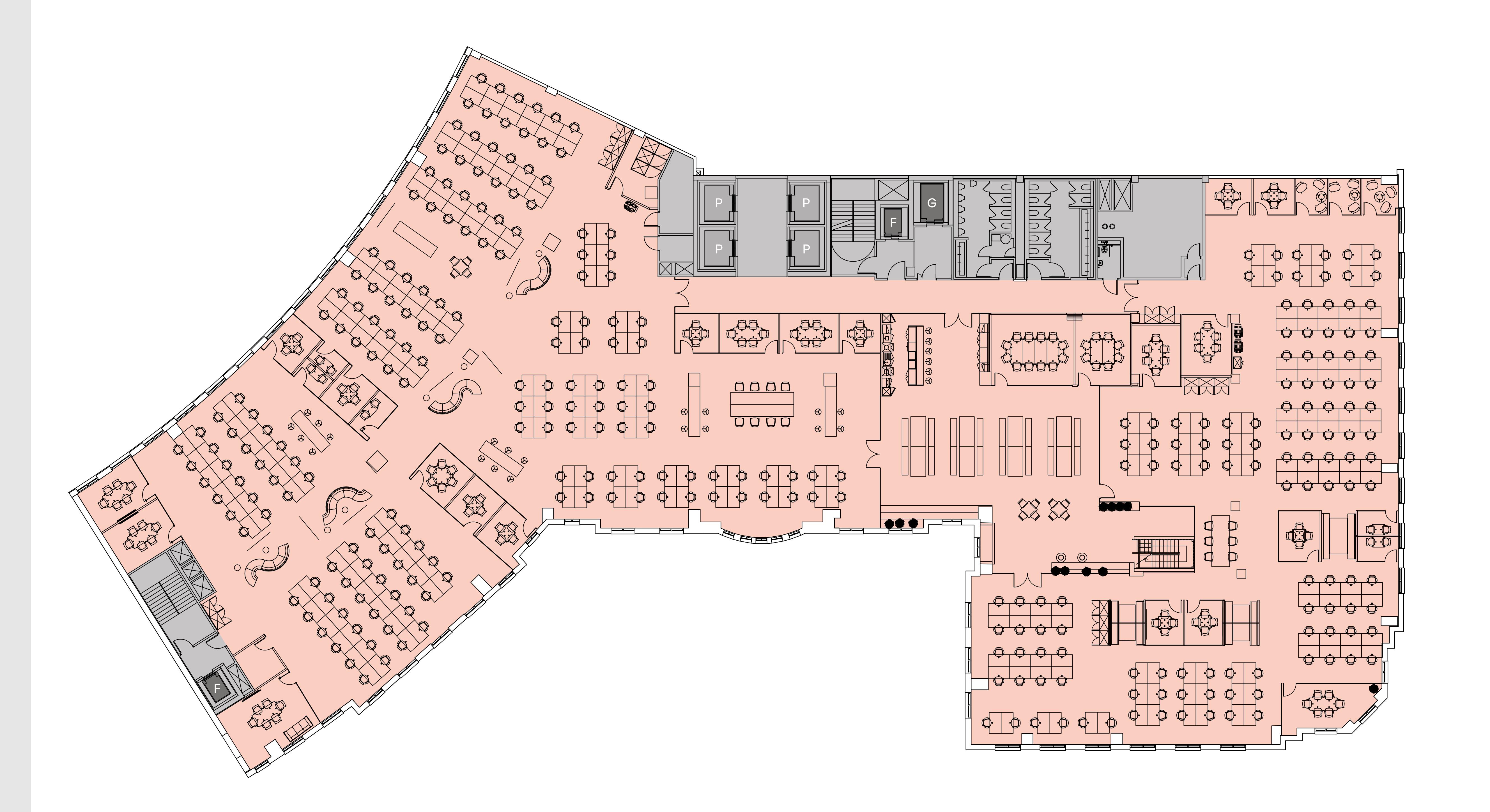
KEY

Available Q4 2025



l i-







23,700 SQ FT / 2,202 SQ M

Open Plan Layout

Indicative Workspace Allocation: 294 Open plan workstations

Indicative Planning Ratio: 1:80 sq ft / 1:7.5 sq m

Ancillary Spaces:

1x Ten-person meeting room

2 x Eight-person meeting rooms

3 x Six-person meeting rooms

1x Three-person meeting room

2 x Two-person meeting rooms


Kitchen

Storage

Breakout space with hot desking option available

KEY

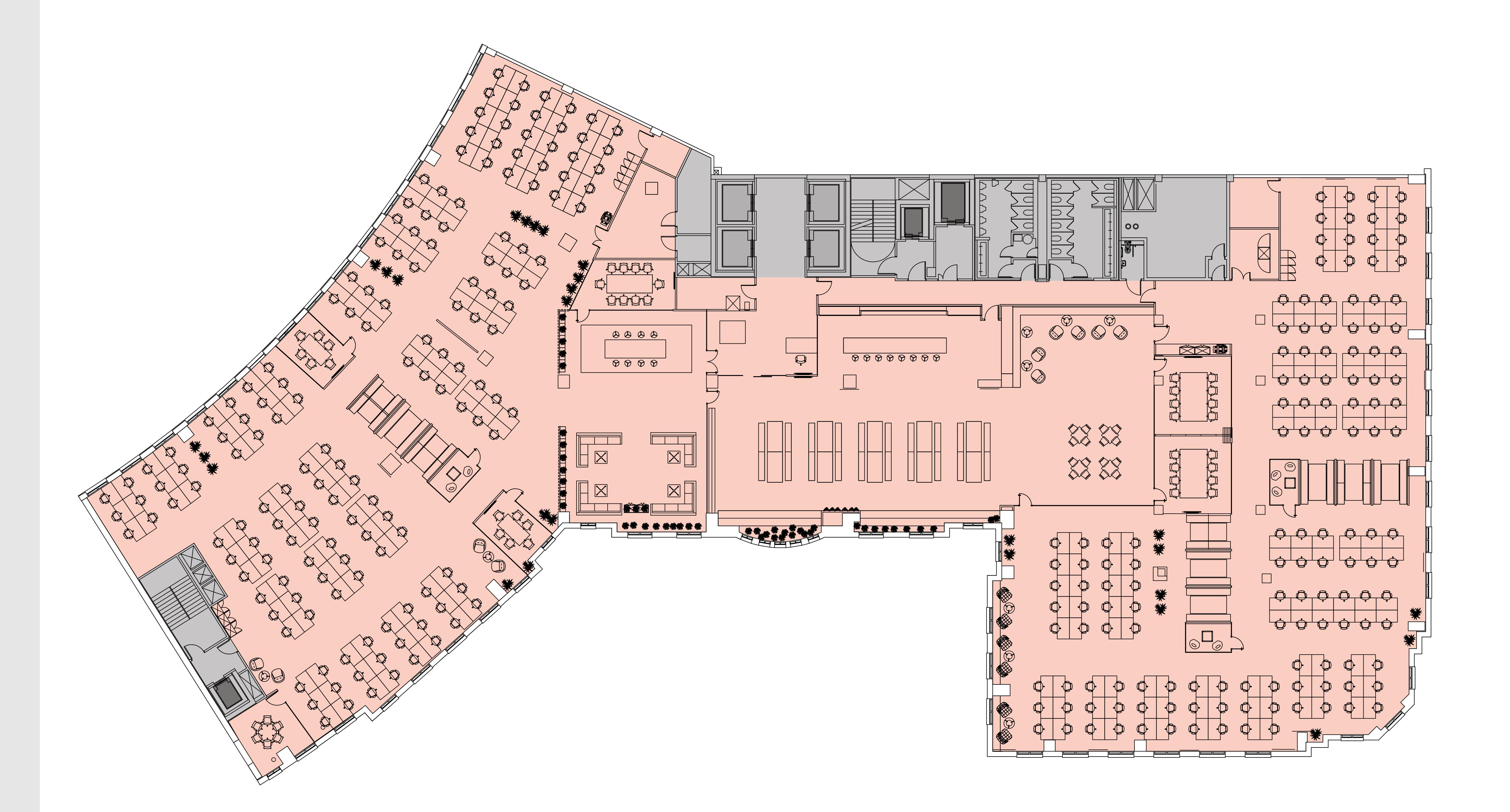
Available Q4 2025





LIIL













WORKSPACE TO INSPIRE





- 1 Fitted out space
 Contemporary workspaces to support collaboration
- 2 Westferry Circus
 Meet & relax with colleagues
- 3 Contemporary design
 A signature art installation by
 Sophie Smallhorn
- 4 Contemporary design
 Quiet booths for focussed work







15,487 SQ FT 1,439 SQ M

FLOOR CONDITION

Exposed Category A.

KEY
Available
Core
Lift
Goods / Firemens' Lift











Contemporary workspace A blank canvas for your business to

make its mark.











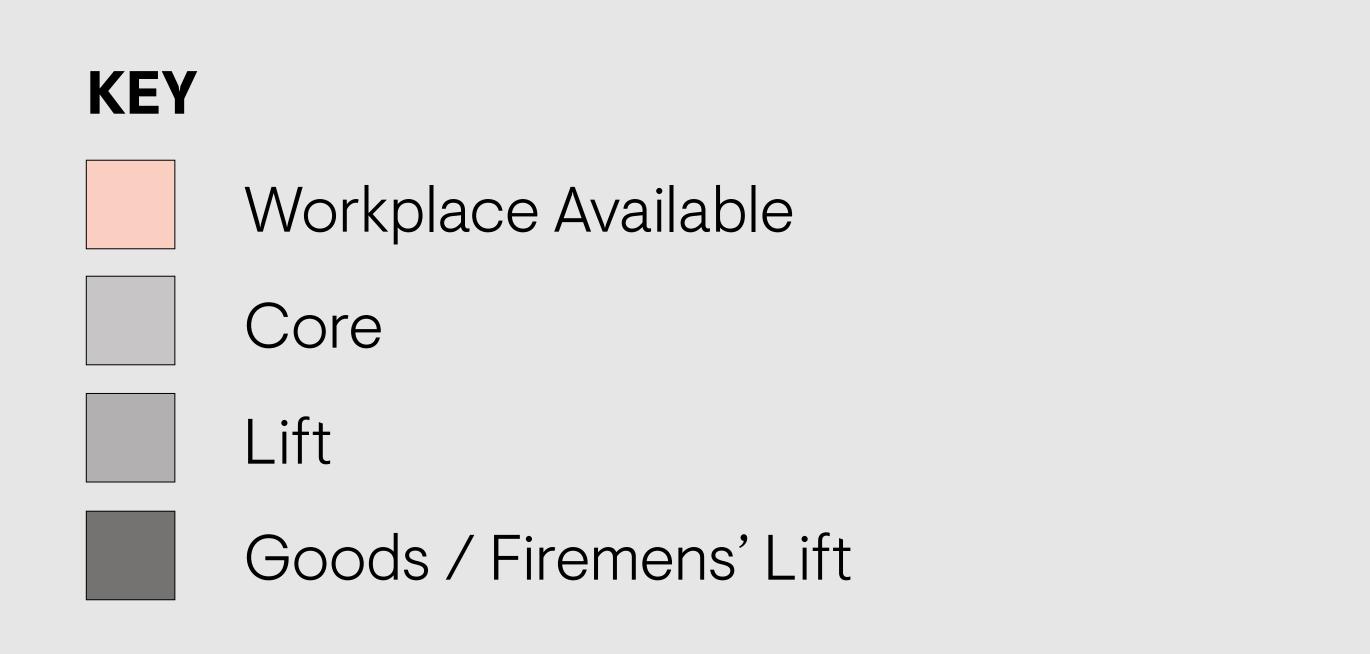
Open Plan Layout

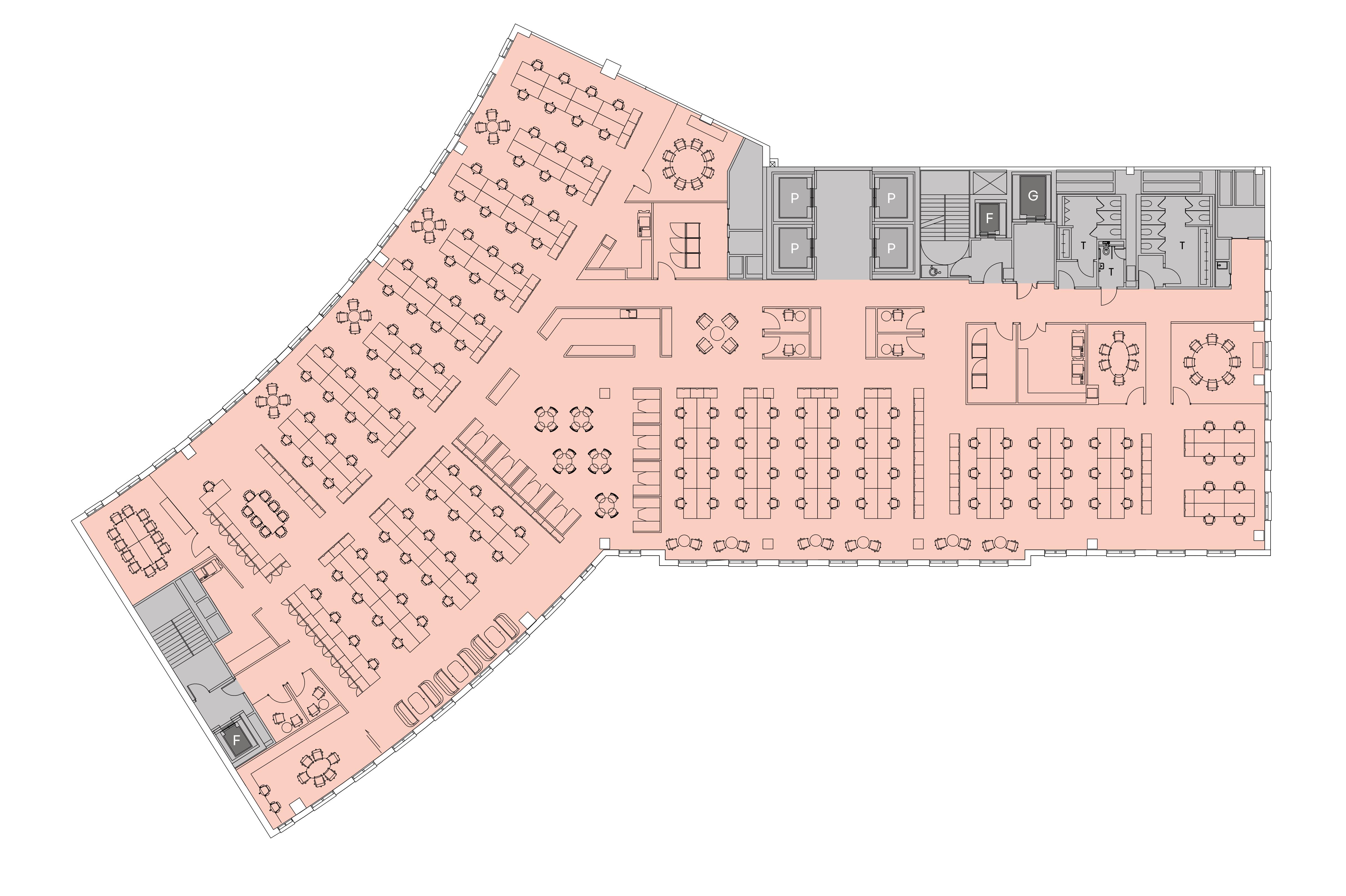
INDICATIVE WORKSPACE ALLOCATION


1421143108 SQ FTOpen PlanManager'sTotalIndicativeWorkstationsDeskPopulationPlanning Ratio

ANCILLARY SPACES

- 1 Twelve Person Meeting Room
- 2 Eight Person Meeting Rooms
- 1 Six Person Meeting Room
- 1 Project Room
- 4 Phone Rooms
- 3 Copy/Print Rooms
- 2 Communications Rooms
- 1 Pantry, Vending and Breakout Area
- 2 Recycling Points









Open Plan Layout

INDICATIVE WORKSPACE ALLOCATION

Open Plan

Workstations

Touchdown

Population

Indicative Planning Ratio

ANCILLARY SPACES

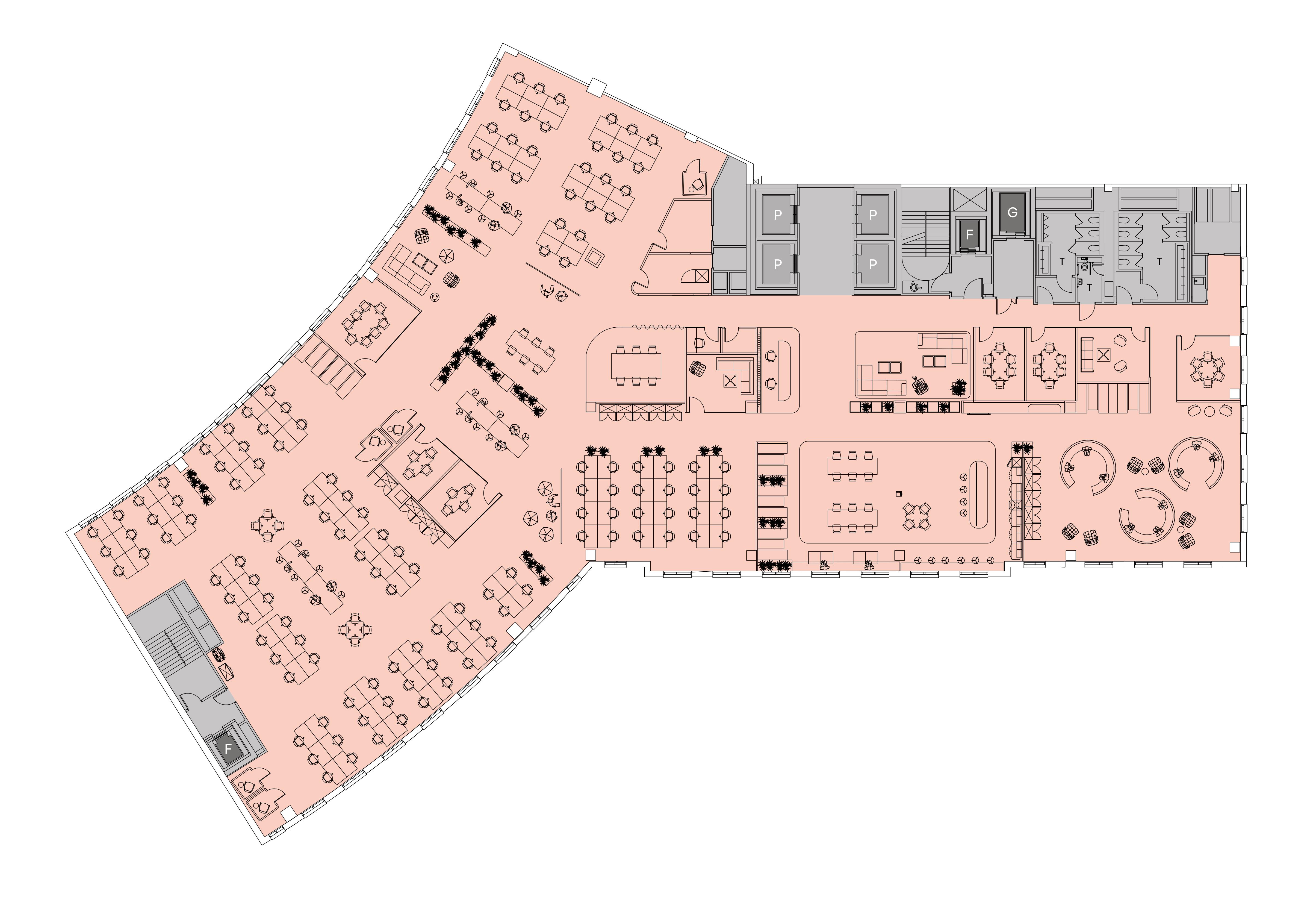
- Eight Person Meeting Room
- Six Person Meeting Rooms
- Five Person Meeting Room
- 2 Four Person Meeting Rooms
- 4 Booths
- 6 Phone Pods
- Communications Room
- Lounge and Breakout Area




Workplace Available











Specification summary

Energy efficient building design and operation

CYCLE SPACES FOR OFFFICE USE

72 x car park spaces (2 x disabled), 20 x motorcycle spaces

DESIGN LOADING

Office: 3.4 kn / sq m (70.99 lbs / sq ft)
Partitions: 1.0 kn / sq m (20.88 lbs / sq ft)

DIVERSE RESILENT

fibre communications with Wi-Fi 6 and 5G provision



1x goods lift, 2x firemen's lifts



12 SIOWERS
76 LOCKERS

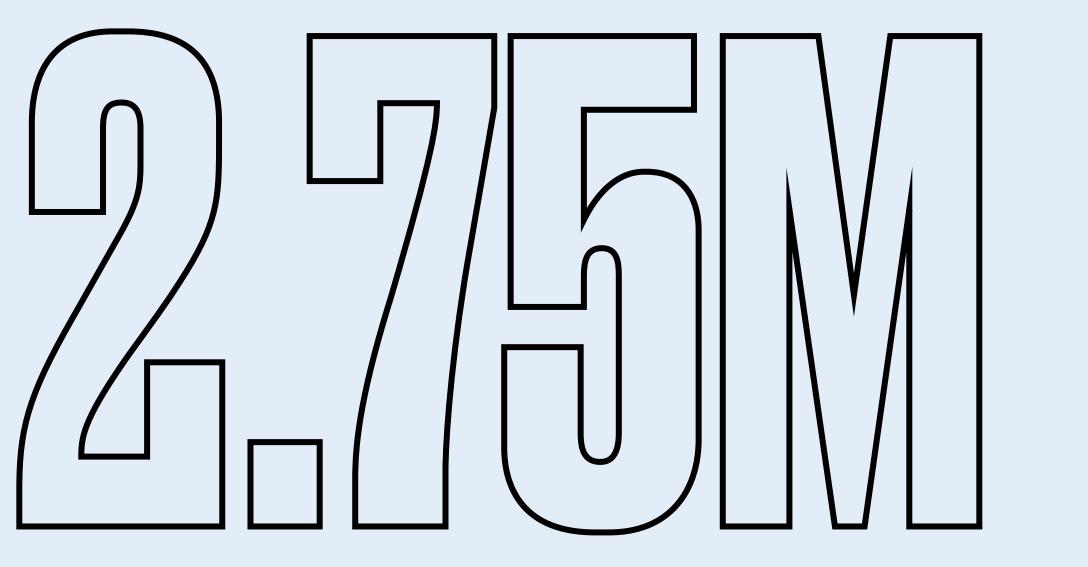
FULLY ACCESSIBLE

200mm raised floor depth

POWER LOAD DENSITES

OFFICE AREAS

Lighting: 12.91 w / sq m (1.2 w / sq ft)
Small power: 26.09 w / sq m (2.5 w / sq ft)



Typical floor to ceiling height of 2.75 m (9 ft)



Made For:

After 30 years of helping companies like yours find their perfect home, we've created MadeFor: Out with complicated contracts. In with transparent and flexible leases.

Move into a fully fitted and managed workspace on terms that suit your business, even as your needs change.

Innovative, sustainable, and always forward thinking.

offices.canarywharf.com/ madefor

HYPERVOLT

HERSHEY Z









Simplicity Flexibility Bespoke flooring Organic materials Bararea Scalable Sustainable Future-proofed Company branding Finishing touches Built-in storage Breakout spaces Tech-led Soft furnishings Iconic architecture 5G&WiFi6 Foliage Meeting rooms Flexible spaces Architectural lighting Ine-off antiques Modular Ready & waiting Connected Supported

MADEFOR:


Eden Dock


Together with the Eden Project, we are excited to unveil Eden Dock, a waterfront oasis in the heart of Canary Wharf. Aquatic islands, marine habitats, art installations and engaging water activities combine to create a place for nature and people. Dive into open-water swimming, rejuvenate with yoga or unwind by the water's edge and let nature enhance your wellbeing.

ENGAGEMENT WITH GREEN SPACE AND BLUE SPACE IS HUGE IN TERMS OF PEOPLE'S HEALTH AND WELLBEING.

Dan James
Development Director
The Eden Project















Sustainability

Canary Wharf Group is committed to creating extraordinary environments that meet the needs of today while preparing for the challenges of tomorrow.

A fully integrated development, construction, and management company, we take direct ownership of our projects which presents a unique opportunity for us to deliver high quality developments with sustainability embedded throughout.



HIGH EFFICIENCY

fan coil air conditioning

to landfill since 2009

5.0 MILLION

coffee cups recycled

single-use plastic items eliminated or recycled

Transitioning to



electricity sourced renewably since 2012

LED
LIGHTING







tackling food insecurity by distributing surplus food to the community





Luke Thurlow

luke.thurlow@canarywharf.com +44 (0)20 7418 2598 +44 (0)7890 995 139



Tarun Mathur

tarun.mathur@canarywharf.com +44 (0)20 7418 2358 +44 (0)7779 888 149



Abby Brown

abby.brown@knightfrank.com +44 (0)7827 083 969



Ben Orchard-Smith

ben@kontor.com +44 (0)7557 988 115

Luke Parkinson

luke.parkinson@kontor.com +44 (0)7464 715 644

Paul Gold

paul@kontor.com +44 (0)7779 100 875

Find out more on The Columbus Building website

Download the Canary Wharf app

